


Holsworthy | Holsworthy Holco

TE Internal #: 5-1879648-1 Precision Resistor, Thin Film, 1 W, 110 Ω, .5 %, ±100 ppm/°C, Axial-Leaded, Copper Termination, 10 x 3.7 mm, Bandoliered, Holsworthy Holco

View on TE.com >

E

Passive Components > Resistors > Through-Hole Resistors



Resistor Type: Precision Resistor

Element Type: Thin Film

Power Rating: 1W

Resistance Class: Up to $1k\Omega$

Resistance Value: 110Ω

Features

Product Type Features

Resistor Type

Element Type

Precision Resistor

Thin Film

1

Configuration Features

Number of Resistors

Electrical Characteristics

Operating Voltage	500 V		
Power Rating	1 VV		
Resistance Class	Up to 1kΩ		
Resistance Value	110 Ω		
Passive Component Tolerance	.5 %		
Body Features			
Lead Type	Axial-Leaded		
Lead Type Termination Features	Axial-Leaded		
	Axial-Leaded Copper		
Termination Features			
Termination Features Termination Area Base Material	Copper		
Termination Features Termination Area Base Material Number of Terminations	Copper		

H4P110RDZA

Precision Resistor, Thin Film, 1 W, 110 Ω , .5 %, ±100 ppm/°C, Axial-Leaded, Copper Termination, 10 x 3.7 mm, Bandoliered, Holsworthy Holco



Usage Conditions

Ο	perating	Tem	perature	Range
	J			J

Temperature Coefficient

Packaging Features

Packaging Method

-55 - 155 °C

±100 ppm/°C

Bandoliered

Product Compliance

For compliance documentation, visit the product page on TE.com>

EU RoHS Directive 2011/65/EU	Compliant	
EU ELV Directive 2000/53/EC	Compliant	
China RoHS 2 Directive MIIT Order No 32, 2016	No Restricted Materials Above Threshold	
EU REACH Regulation (EC) No. 1907/2006	Current ECHA Candidate List: JAN 2024 (240) Candidate List Declared Against: JUN 2016 (169) SVHC > Threshold: Not Yet Reviewed	
Halogen Content	Not Yet Reviewed for halogen content	

Solder Process Capability

Wave solder capable to 265°C

Product Compliance Disclaimer

This information is provided based on reasonable inquiry of our suppliers and represents our current actual knowledge based on the information they provided. This information is subject to change. The part numbers that TE has identified as EU RoHS compliant have a maximum concentration of 0.1% by weight in homogenous materials for lead, hexavalent chromium, mercury, PBB, PBDE, DBP, BBP, DEHP, DIBP, and 0.01% for cadmium, or qualify for an exemption to these limits as defined in the Annexes of Directive 2011/65/EU (RoHS2). Finished electrical and electronic equipment products will be CE marked as required by Directive 2011/65/EU. Components may not be CE marked. Additionally, the part numbers that TE has identified as EU ELV compliant have a maximum concentration of 0.1% by weight in homogenous materials for lead, hexavalent chromium, and mercury, and 0.01% for cadmium, or qualify for an exemption to these limits as defined in the Annexes of Directive 2000/53/EC (ELV). Regarding the REACH Regulations, TE's information on SVHC in articles for this part number is still based on the European Chemical Agency (ECHA) 'Guidance on requirements for substances in articles'(Version: 2, April 2011), applying the 0.1% weight on weight concentration threshold at the finished product level. TE is aware of the European Court of Justice ruling of September 10th, 2015 also known as O5A (Once An Article Always An Article) stating that, in case of 'complex object', the threshold for a SVHC must be applied to both the product as a whole and simultaneously to each of the articles forming part of its composition. TE has evaluated this ruling based on the new ECHA "Guidance on requirements for substances in articles" (June 2017, version 4.0) and will be updating its statements accordingly.


Compatible Parts

H4P110RDZA

Precision Resistor, Thin Film, 1 W, 110 Ω , .5 %, ±100 ppm/°C, Axial-Leaded, Copper Termination, 10 x 3.7 mm, Bandoliered, Holsworthy Holco



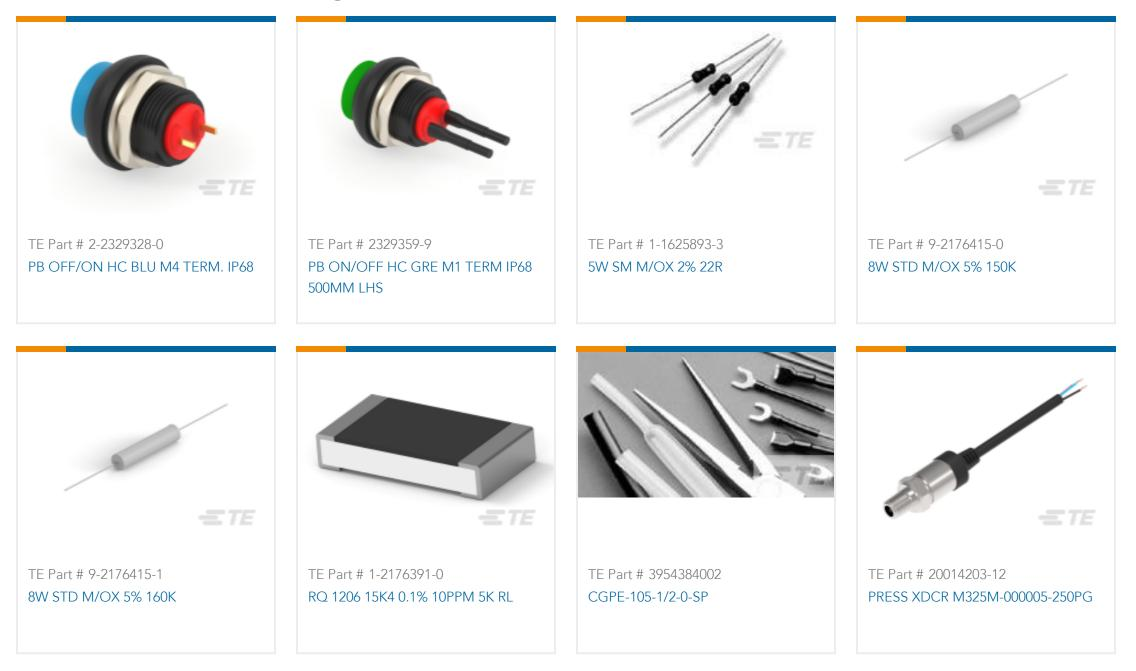




Also in the Series | Holsworthy Holco



Customers Also Bought



H4P110RDZA

Precision Resistor, Thin Film, 1 W, 110 Ω, .5 %, ±100 ppm/°C, Axial-Leaded, Copper Termination, 10 x 3.7 mm, Bandoliered, Holsworthy Holco





Documents

CAD Files

3D PDF

3D

Customer View Model

ENG_CVM_CVM_5-1879648-1_BA.2d_dxf.zip

English

Customer View Model

ENG_CVM_CVM_5-1879648-1_BA.3d_igs.zip

English

Customer View Model

ENG_CVM_CVM_5-1879648-1_BA.3d_stp.zip

English

By downloading the CAD file I accept and agree to the Terms and Conditions of use

Datasheets & Catalog Pages

1309350_PASSIVE_COMPONENT

English

Axial Leaded Precision Resistors - Type HOLCO Series

English

8-1773459-4_POWER_FILTERING_AND_RESISTIVE_SOLUTIONS_FOR_ELEVATORS_AND_ESCALATORS

English